

Military English

Vocabulary Builder: Ranks in the Royal Australian Navy TEACHER'S COPY

Overview:

This worksheet presents vocabulary for ranks in the Royal Australian Navy.

In this vocabulary builder, you will:

- use vocabulary related to ranks in the Royal Australian Navy.
- 1) Let's learn the words for the ranks of the most senior officers in the Royal Australian Navy. Look at the ranks below and fill in the gaps. Look at the example in a.



Admiral



ADML



Admiral RADM



Commodore

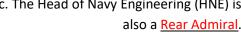
a. In Australia, the Vice Chief of the Defence Force (VCDF) is a <u>Více Admíral</u>.





b. The Chief of the Navy is a Rear Admiral.

c. The Head of Navy Engineering (HNE) is





Pronunciation

Now let's practice saying the words. Listen and repeat. The main stressed syllable has been underlined in the words in the pronunciation boxes. Ensure that this syllable is pronounced a little more loudly than other syllables in the word.

- a. Admiral
- b. Vice Admiral
- c. Rear Admiral
- d. Commodore

Match the abbreviations with the titles				
RADM		Admiral		
ADML		Vice Admiral		
CDRE		Rear Admiral		
VADM		Commodore		

2) Now let's look at Senior and Junior Officer ranks in the Royal Australian Navy. Look at the ranks below and fill in the gaps.



this differentiates a Navy from an Army Captain.



a. His rank is Captain.

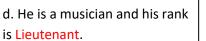


b. His rank is **Commander**.

c. She is the Executive Officer (XO) of a unit. Her rank is <u>Lieutenant Commander</u>.



Note: The Australian Defence Force tends to follow UK custom. **Lieutenant** is pronounced "lootenant" in the Navy and "leftenant" in the Army and RAAF (Air Force).

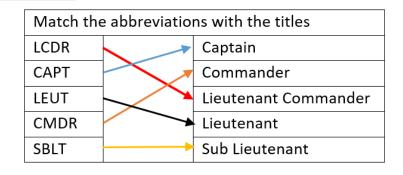




Pronunciation

Now let's practice saying the words. Listen and repeat.

- e. <u>Cap</u>tain
- f. Commander
- g. Lieu<u>te</u>nant Com<u>man</u>der
- h. Lieu<u>te</u>nant
- i. Sub Lieutenant



3) And finally, let's learn about the Non-Commissioned Officer and Enlisted ranks in the Royal Australian Navy. Look at the ranks below and fill in the gaps.



Warrant Officer of the Navy WO-N



Warrant Officer WO



Chief Petty Officer CPO



Petty Officer PO



Leading Seaman LS



Able Seaman AB



Seaman SMN



a. Her rank is Warrant Officer of the Navy.



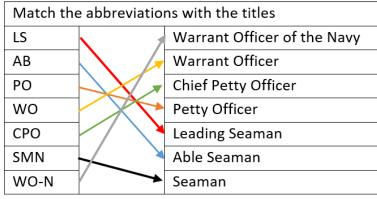
c. His rank is **Chief Petty Officer.** b. She is a medic and she is an Able Seaman.



Pronunciation

Now let's practice saying the words. Listen and repeat.

- j. Warrant Officer of the Navy
- Warrant Officer
- ١. **Chief Petty Officer**
- m. Petty Officer
- **Leading Seaman** n.
- Able Seaman ο.
- Seaman



If you'd like to use an extra speaking activity to consolidate vocabulary, see pages 5-8

This Vocabulary Builder links with → Vocabulary Builder – Ranks in the Army; Vocabulary Builder - Ranks in the Air Force.

Exercise 1 Vocabulary Recording Transcript.

Exercise 1: Pronunciation: Now let's practice saying the words. Listen and repeat:

- a. Admiral
- b. Vice Admiral
- c. Rear Admiral
- d. Commodore

Exercise 2 Vocabulary Recording Transcript.

Exercise 2: Pronunciation: Now let's practice saying the words. Listen and repeat:

- e. Captain
- f. Commander
- g. Lieutenant Commander
- h. Lieutenant
- i. Sub Lieutenant

Exercise 3 Vocabulary Recording Transcript.


Exercise 3: Pronunciation: Now let's practice saying the words. Listen and repeat:

- j. Warrant Officer of the Navy
- k. Warrant Officer
- I. Chief Petty Officer
- m. Petty Officer
- n. Leading Seaman
- o. Able Seaman
- p. Seaman

EXTRA ACTIVITY

Teacher's Instructions

- Print one set (pag 2-4) per student.
- Give them instructions. Tell ss they are going to walk around the classroom and ask a question to their classmates. <u>Before</u> they do this, they will write nine random Navy ranks in the nine spaces in the table on page 4. Show the table to students and do one example. While ss do this monitor and check that they are on task. Once they've all finished, tell them they are going to stand up, walk around the classroom and ask their classmates the question "Are you a/an...?". Before ss start, ask ICQs:
 - Are you going to write the names of your classmates now or after you ask them a question?
 (after)
 - What question are you going to ask your classmates? (Are you a/an...?)
 - When your classmate asks you a question, what two answers can you give? (Yes, I am a/an....
 / No I'm not a/an....)





Find Someone Who...

A	dmiral Vice Ad	lmiral	Rear Admiral	Commodore	
С	aptain	Commander		Lieutenant Commande	r
Li	ieutenant	Sub Lieutenant	Warra	nt Officer of the Navy	
V	Warrant Officer Chief Petty Officer		Petty (Petty Officer	
L	eading Seaman	Able Seaman		Seaman	

- 1. Circle any 9 navy ranks and write them in the table.
- 2. Ask your classmates questions to complete the table with their names.
 - Ex. A: Are you a/an?
 - B: Yes, I am a/an...... / No, I'm not a/an......

Admiral	rank	rank	
name:	name:	name:	
rank	rank	rank	
name:	<u>name:</u>	<u>name:</u>	
<u>rank</u>	rank	rank	
name:	name:	name:	